COMMERCIAL CATALOGUE

IIPRECOR

IIPRELIK

山土山日山間期

CARDIO | CONNECTED FITNESS | STRENGTH

WORLD-CLASS FITNESS FOR THE WORLD

At Precor, we work hard to earn customer trust. That means putting the needs of you and your exercisers first — from product design and engineering to sales, installation, and support.

Discover the Precor difference and see why our fitness solutions are preferred by exercisers, trainers, facility operators, and business owners alike in over 100 countries.



CARDIO	6
Treadmills	8
Elliptical Fitness Crosstrainers (EFX®)	10
StairClimber	12
Adaptive Motion Trainers (AMT®)	14
Bikes	16
CONNECTED FITNESS	18
Consoles	20
Preva® Networked Fitness	22
Partnerships & Integrations	24
STRENGTH	26
Resolute [™] Pin Selected	28
Vitality™ Pin Selected	38
Discovery [™] Plate Loaded	44
Discovery [™] Benches & Racks	50
Vitality [™] Benches & Racks	58
FTS Glide	62
Functional Pin Selected	64
Core and Stretching	68
SERVICES	70
Planning & Design	72
Financing & Leasing	72
Delivery & Installation	73
Service & Support	73
Movement Library	74

WHY PRECOR

Three reasons why we're in over 13,000 facilities worldwide

1. PEOPLE-FIRST DESIGN

Our extensive design and engineering process prioritises people – operators, exercisers, and servicers. The result? Easy-to-manage equipment that empowers exercisers.

2. TRUSTED PARTNER

More than just a product supplier, we've provided full-service, total fitness solutions to customers across industries and continents for over 40 years.

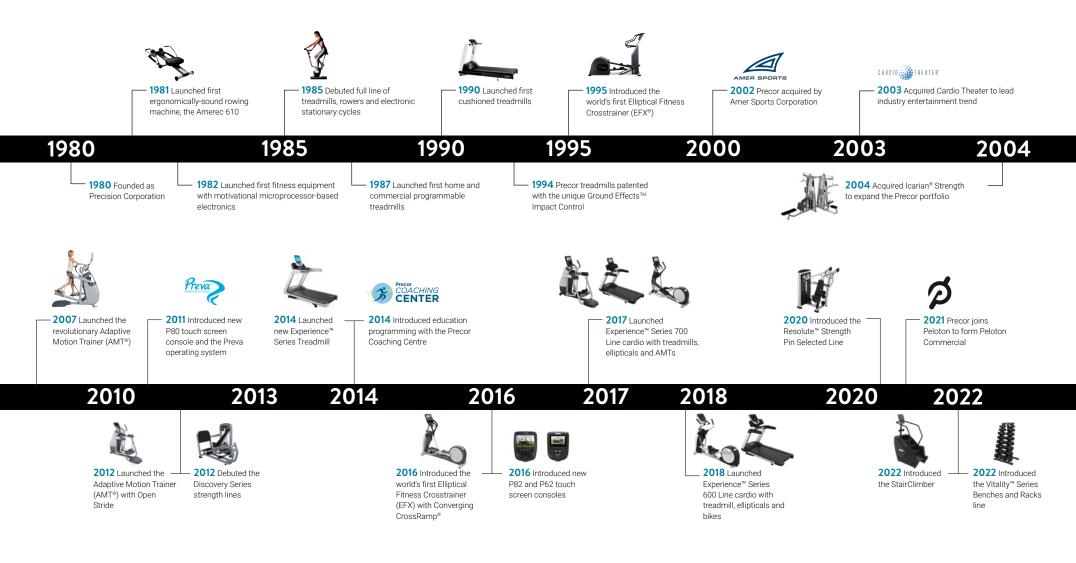
3. GLOBAL SCALE, LOCAL TOUCH

Our network of sales, support, service, and distributor partners ensures you have the help you need, where and when you need it.



One-of-a-kind design, for over 40 years

Our legacy of "firsts" spans the first-ever ergonomic rowing machine and world's premier elliptical — so you know we'll keep your exercisers working out on the forefront of industry insight. With over 500 pending and issued patents worldwide, we sweat every detail to build products that are intuitive to use, easy to maintain, and deliver a low cost of ownership.



Proven designs, high-performance parts, and premium materials

66

"The state-of-the-art cardio equipment from Precor fits perfectly with the elegant design of our studio. The crosstrainer with the Converging CrossRamp is particularly popular with our members and provides an extremely pleasant training experience for our exercisers."

Lars Ossenbeck, Managing Director Fit Plus Wildeshausen Germany





Treadmills	8
Elliptical Fitness Crosstrainers	10
StairClimber	12
Adaptive Motion Trainers®	14
Bikes	16

Treadmills

A line-up built to adapt to anyone who sets foot on them

INTEGRATED FOOTPLANT TECHNOLOGYTM (IFTTM)

Recognises natural foot speeds and matches strides for a smooth experience.

GROUND EFFECTS® IMPACT CONTROL SYSTEM (GFX®)

Our patented system that combines ideal cushioning, support and stability.

ACTIVE STATUS LIGHT

Designed to let you know at a glance the operating condition of your treadmill.

• QUIET & CLEANABLE

Designed to make less noise and with fewer seams for an easy clean.

WATCH THE VIDEO »

DOWNLOAD PRODUCT SPECS »



800 LINE

- Incline range: -3% decline to 15% incline
- Speed: 0.8-25 kph + Auto Stop™
- AC Drive System and next-generation motor controller
- Active Status Light for maintenance status at a glance

Frame colour options



Storm Grey

CONSOLES





700 LINE

- Incline range: 0–15% incline
- Speed: 0.8−19 kph + Auto Stop™
- AC Drive System and next-generation motor controller
- Active Status Light for maintenance status at a glance

600 LINE

- Incline range: 0–15% incline
- Speed: 0.8−19 kph + Auto Stop™
- High-efficiency 3 HP AC motor
- 27 workouts and 19 electronic readouts







P31

Ellipticals

Machines made to mimic the most natural movement

EXCLUSIVE CONVERGING CROSSRAMP® TECHNOLOGY

Mimics the natural converging path of motion while walking or running.

ELLIPTICAL EXPERTS

We've studied and improved elliptical performance for the 25 years since we invented it.

ACTIVE STATUS LIGHT

Designed to let you know the operating condition of your elliptical at a glance.

PROTECT AND MAINTAIN

Easy to clean and maintain with a covered ramp, frame and pivot joints.

WATCH THE VIDEO »

DOWNLOAD PRODUCT SPECS »



800 LINE MOVING HANDLEBARS

- A premium experience with all the bells and whistles
- Converging CrossRamp $^{\rm \tiny (B)}$ is adjustable between 10 and 35 degrees
- Moving handlebars for a total body workout
- Active Status Light

Frame colour options



Storm Grey

CONSOLES



800 LINE FIXED HANDLEBARS

- A premium experience with all the bells and whistles
- Converging CrossRamp® is adjustable between 10 and 35 degrees
- Fixed handlebars for a lower body workout
- Active Status Light



600 LINE MOVING HANDLEBARS

- All the essentials at a value price
- CrossRamp[®] is adjustable between 10 and 35 degrees
- Moving handlebars for a total body workout



P82





P31



StairClimber

A low-maintenance, high-impact machine that stays a step ahead

LOST ITEM SLIDE

Earbuds fell into the gap? A unique design returns personal items without the hassle.

• EASY ON, EASY OFF

Thoughtful step-on and step-off platforms make it easy for exercisers of all levels.

FAST ACCESS

To decrease downtime, service panels can be removed in under one minute.

DYNAMIC STEP CONTROL[™]

Creates a consistent step for your size and speed.

WATCH THE VIDEO »

DOWNLOAD PRODUCT SPECS »



- Largest step area
- Tested beyond industry standards
- Low maintenance step chain
- Active Status Light
- Recommended ceiling height: 3 m

Frame colour options



Storm Grey



Adaptive Motion Trainer®

The only one of its kind that lets you climb, cycle, jog or run without impact

• OPEN STRIDE[™] & DYNAMIC ADJUSTABLE STRIDE LENGTH

Two features. Four movements. Infinite number of workouts.

• FULL BODY, BETTER RESULTS Push and pull handlebars work the upper body for a total body workout.

NEXT-LEVEL CARDIO FITNESS

Research shows that the AMT® drives a high energy expenditure.

SAVE ON SPACE, AND COST OF OWNERSHIP

Packs a big punch yet low energy use.

WATCH THE VIDEO »

DOWNLOAD PRODUCT SPECS »



800 LINE

- An infinite number of workout options
- Adaptive stride length: 0 to 91 cm
- Adjustable stride height: 5 levels, 17 to 25 cm
- 20 resistance levels

Frame colour options



Storm Grey

Bikes

Easy-to-use fitness staples, for smooth rides every time

STURDY AND SMOOTH

The well-built, durable frame makes for a stable and comfortable ride.

QUIET AND CLEANABLE

Designed to make less noise and designed with fewer seams for an easy clean.

ULTRA-COMFORTABLE SEAT BACK

Recumbents feature custom-designed, ventilated seat back with unique suspension.

ERGONOMICALLY SOUND

Designed for smooth, biomechanically correct pedalling with extra-wide pedals.



800 LINE RECUMBENT

- Step-through design
- Ventilated, suspension-mounted air flex seat back
- Dual-sided pedals with integrated straps
- · Convenient, one-handed seat adjustment
- 25 resistance levels

Frame colour options

Black Pearl



800 LINE UPRIGHT

- Over-moulded handlebars and comfortable saddle design
- Dual-sided pedals with integrated straps
- Simple one-handed seat adjustment
- 25 resistance levels

DOWNLOAD PRODUCT SPECS »

CONSOLES



600 LINE UPRIGHT

- Over-moulded handlebars and comfortable saddle design
- Over-sized pedals with integrated straps
- Familiar pop-pin seat adjustment
- 12 workouts and 18 electronic readouts



600 LINE RECUMBENT

- Step-through design
- Ventilated, suspension-mounted air flex seat back
- Over-sized pedals with integrated straps
- Simple single-handed seat adjustment
- 12 workouts and 18 electronic readouts



P82





P31

CONNECTED FITNESS

Personalised platforms for your exercisers and business

66

"One of the great things about Precor equipment is the console. It's large, interactive, and easy-toread with access to applications that give the user something extra."

Philippe Leroy, Owner, Le Loft France







CONNECTED FITNESS

Consoles	20
Preva® Networked Fitness	22
Partnerships & Integrations	24

CONNECTED FITNESS

Consoles

Add another highlight to the facility tour — your cardio floor featuring consoles from Precor. The clean and proven design of these consoles makes it easy for exercisers, whether new to Precor or familiar, to locate controls, inputs, and adjustments. With a brilliant touchscreen and a simple, intuitive interface, they will draw members deeper into their workout.











CAPACITIVE TOUCHSCREEN

With a few simple swipes, exercisers select their workout, entertainment and get moving.

MOBILE DEVICE CHARGER

All consoles feature a convenient mobile device charger to keep the tunes and entertainment flowing.

MOTION CONTROLS

Large toggle-style controls are within arm's reach making adjustments to speed, resistance and ramps quick and easy.

READING RACK

The perfect spot for phone and tablet viewing with the bonus of a hole for feeding charging cables to the mobile device charger.

FEATURED WORKOUT

The touchscreen consoles promote new workouts everyday to prevent boredom and encourage variety.

DOWNLOAD PRODUCT SPECS »



P82 TOUCHSCREEN

The P82 is a 15 in (38.1 cm) capacitive touchscreen console with a quad core processor that seamlessly combines a fitness, television and internet experience into one simple design.

IIIPRECOR Welcome To begin, select a workout or touch QUICKSTART . a m 🗘 r mé

P62 TOUCHSCREEN

The P62 is a 10 in (25.7 cm) capacitive touchscreen console with a dual core processor that injects contemporary design and a premium networked fitness experience to the cardio floor.



P31 LED

P31 has a powerful combination of smarts and good looks to work harder for you, your servicers and your exercisers. Available with an optional personal viewing system, or an integrated audio receiver.

CONNECTED FITNESS

Preva® Networked Fitness

Media and metrics to keep your exercisers motivated and you up to speed

SYNC UP

100+ countries connected.

GLOBAL CONNECTIONS

More than 14,000 facilities worldwide.


SCREEN TIME

Over 143,000 consoles around the world and growing.

MILEAGE MATTERS

More than 1 billion workouts recorded and growing every second.





Delight your exercisers to drive retention

PREVA: THE CARDIO CONNECTON

Preva is our operating system that pairs with a console of your choice. It connects you to the facility floor and connects your exercisers to everything they need — music, films and more.

ON-POINT ENTERTAINMENT

Preva gives your exercisers access to media like video on demand (VOD) with curated YouTube® playlists plus the ability to connect to personal streaming accounts like Spotify® and Netflix®.

INTERFACE WITH INTELLIGENCE

Better insights are better for everyone. Preva helps exercisers measure activity and track goals and workouts while giving you access to data and insights across your facility.

STRENGTHEN YOUR CONNECTION

Stay connected through Preva Mobile at any time, and keep in touch with your exercisers to keep them motivated. You can even customise the interface to match your branding.



CONNECTED FITNESS

Partnerships and integrations



ClubCom leverages the industry-leading Preva open platform to provide custom branded and dedicated tiles that connect to your on-demand video library, personal trainer profiles, group exercise schedules and much more.

EGYM

Integrating the EGYM cardio training system with Precor cardio equipment makes fitness training easier, more intuitive and motivating. Smart Workouts, an automated system with a brief fitness assessment, targets exercisers with cardio programs that are personalized to each individual and incorporate gamification, making them fun and engaging.



By means of powerful mathematical algorithms, Vitale can take into account an exerciser's current fitness level, state of mind, available time, training facilities, weekly training frequency and equipment at their disposal to offer a fully personalised and varied training plan with month-bymonth changes, to adapt to their progress.

Gantner

elan

Gantner offers facilities a fully integrated solution for access control, check-in, locker systems, cashless payments and ticket servicing. Furthermore, through RFID technology, members can use their Preva® token to open their locker and access the facility, subsequently streamlining their membership experience. elan is a club management system that enables members to pay for their membership and other items on offer at their club. elan also allows members to complete operational tasks, such as booking classes or providing the club with feedback. The integration with Preva® offers users RFID log in capabilities in addition to customised console screens based on their membership level.

STRENGTH

Durable and adaptable strength equipment

66

"We've always had one of London's most extraordinary exercise spaces, but now we also have the latest in high-quality strength equipment to complete the experience that appeals to firsttime users and seasoned trainers alike."

Olivier Deen, General Manager Jubilee Hall Gym United Kingdom





STRENGTH

Resolute™ Pin Selected	28
Vitality [™] Pin Selected	38
Discovery [™] Plate Loaded	44
Discovery [™] Benches & Racks	50
Vitality [™] Benches & Racks	58
FTS Glide	62
Functional Pin Selected	64
Core & Stretching	68



STRENGTH

Resolute[™] Pin Selected

Smooth, quiet operation and a variety of motion paths

OPTIMISED FOR THE LONG HAUL

1.2 million cycles of testing so equipment lasts and looks great while doing it.

EASY TO USE

Illustrated instructions and QR codes leading to teaching and tips from a fitness professional will inspire multiple workouts.

BUILT WITH EVERY BODY IN MIND

Re imagined position and performance design optimises function for all exercisers.

HIGH QUALITY, SAY "HELLO" TO PREMIUM DESIGN

From grips to finishes, every detail is designed for lasting quality and ease of use.

WATCH THE VIDEO »

DOWNLOAD PRODUCT SPECS »



THREE YEARS OF BLOOD, SWEAT AND TEARS

With decades of industry experience and three years of studying, developing and testing, we designed these premium, biomechanically sound products to fit the unique needs of every exerciser.

Frame colour options



Gloss Metallic Silver

Upholstery colour options



All Spice

Grey

Resolute[™] Pin Selected Upper Body



RSL0204 BICEPS CURL

Dimensions (LxWxH) 122 x 110 x 148 cm Weight 197 kg Weight Stack 73 kg



RSL0208 TRICEPS EXTENSION

Dimensions (LxWxH) 122 x 110 x 148 cm Weight 209 kg Weight Stack 73 kg



RSL0215 SEATED DIP

Dimensions (LxWxH) 140 x 121 x 148 cm Weight 266 kg Weight Stack 109 kg

RESOLUTE™ PIN SELECTED – UPPER BODY



RSL0310 DIVERGING SEATED ROW

Dimensions (LxWxH) 160 x 139 x 148 cm **Weight** 280 kg **Weight Stack** 109 kg



RSL0314 DIVERGING LAT PULLDOWN

Dimensions (LxWxH) 146 x 126 x 206 cm Weight 266 kg Weight Stack 109 kg



RSL0324 DIVERGING LOW ROW

Dimensions (LxWxH) 201 x 121 x 148 cm Weight 264 kg Weight Stack 109 kg

Resolute[™] Pin Selected upper/lower body



RSL0414 CONVERGING CHEST PRESS

Dimensions (LxWxH) 185 x 126 x 185 cm Weight 269 kg Weight Stack 109 kg



RSL0504 LATERAL RAISE

Dimensions (LxWxH) 137 x 125 x 148 cm Weight 231 kg Weight Stack 73 kg



RSL0505 REAR DELT PEC FLY

Dimensions (LxWxH) 142 x 97 x 214 cm Weight 265 kg Weight Stack 109 kg

RESOLUTE™ PIN SELECTED – UPPER/LOWER BODY



RSL0515 CONVERGING SHOULDER PRESS

Dimensions (LxWxH) 155 x 150 x 152 cm **Weight** 253 kg **Weight Stack** 91 kg



RSL0618 GLUTE EXTENSION

Dimensions (LxWxH) 137 x 102 x 148 cm Weight 216 kg Weight Stack 73 kg



RSL0623 SEATED CALF EXTENSION

Dimensions (LxWxH) 135 x 112 x 148 cm

Weight 311 kg Weight Stack 182 kg

Resolute[™] Selectorized lower body





RSL0602 LEG PRESS

Dimensions (LxWxH) 196 x 122 x 148 cm **Weight** 375 kg **Weight Stack** 182 kg

RSL0605 LEG EXTENSION

Dimensions (LxWxH) 155 x 127 x 148 cm Weight 280 kg Weight Stack 109 kg



RSL0606 PRONE LEG CURL

Dimensions (LxWxH) 155 x 122 x 148 cm

Weight 235 kg Weight Stack 91 kg

RESOLUTE™ PIN SELECTED – LOWER BODY



RSL0619 SEATED LEG CURL

Dimensions (LxWxH) 160 x 122 x 148 cm **Weight** 277 kg **Weight Stack** 109 kg



RSL0620 INNER THIGH

Dimensions (LxWxH) 180 x 76 x 148 cm Weight 260 kg Weight Stack 91 kg



RSL0621 OUTER THIGH Dimensions (LxWxH) 180 x 76 x 148 cm

Weight 260 kg Weight Stack 91 kg

Resolute[™] Pin Selected core



RSL0315 ROTARY TORSO

Dimensions (LxWxH) 122 x 110 x 148 cm Weight 210 kg Weight Stack 73 kg



RSL0313 BACK EXTENSION

Dimensions (LxWxH) 122 x 124 x 148 cm Weight 242 kg Weight Stack 91 kg



RSL0714 ABDOMINAL

Dimensions (LxWxH) 130 x 119 x 148 cm Weight 254 kg Weight Stack 73 kg





STRENGTH

Vitality[™] Pin Selected

Luxe look, compact and a variety of motion paths

DUALS DELIVER 2 FOR 1

More than half of the Vitality line features dual exercise models.

UPSCALE CONTEMPORARY STYLING

Easily blends with Vitality Benches & Racks and Resolute Strength™ Pin Selected.

• EASY TO USE

Step-by-step placards are a helpful boost in unstaffed facilities.

DESIGNED WITH LIMITED SPACE IN MIND

All models have a smaller footprint and low profile design.



OPTIMISED FOR THE LONG HAUL

Vitality Series Pin Selected delivers on what's vital in a comprehensive conditioning circuit: workout variety, ease of use, space efficiency — all at a budget-friendly price.

Frame colour options

Upholstery colour options



Black

Vitality[™] Pin Selected upper body



VSL001BP CHEST PRESS

Dimensions (LxWxH) 99 x 132 x 176 cm **Weight** 222 kg **Weight Stack** 109 kg



VSL015BP REAR-DELT / PEC FLY

Dimensions (LxWxH) 142 x 137 x 199 cm Weight 241 kg Weight Stack 109 kg



VSL024BP MULTI-PRESS

Dimensions (LxWxH) 183 x 148 x 176 cm Weight 257 kg Weight Stack 109 kg

VITALITY[™] PIN SELECTED – UPPER BODY





VSL026BP PULLDOWN

Dimensions (LxWxH) 201 x 131 x 221 cm Weight 228 kg Weight Stack 100 kg



VSL014BP ABDOMINAL

Dimensions (LxWxH) 145 x 97 x 152 cm Weight 228 kg Weight Stack 91 kg

VSL025BP BICEPS CURL / TRICEP EXTENSION

Dimensions (LxWxH) 132 x 107 x 152 cm Weight 203 kg Weight Stack 78 kg

Vitality[™] Pin Selected lower body



VSL005BP LEG EXTENSION Dimensions (LxWxH)

124 x 114 x 152 cm Weight 221 kg Weight Stack 91 kg



VSL008BP INNER / OUTER THIGH Dimensions (LxWxH) 165 x 81 x 152 cm Weight 201 kg Weight Stack 77 kg





VSL010BP LEG PRESS / CALF EXTENSION

Dimensions (LxWxH) 193 x 112 x 176 cm **Weight** 289 kg **Weight Stack** 134 kg VSL027BP LEG EXTENSION / LEG CURL Dimensions (LxWxH)

140 x 114 x 152 cm **Weight** 265 kg

Weight Stack 109 kg

66

"Precor's Plate Loaded stations are heavy duty and durable, but easy to work with it's simple and non-intimidating. We are seeing more and more members venturing into our strength area thanks to Precor."

Nicolas Gavrielides, Operations Manager Neoness France



PLATE LOADED

Discovery[™] Plate Loaded

Put some luxe in that lift

DESIGNED FOR THE MASSES TO ADD MASS

Approachable and easy for first timers, but adaptive for the seasoned athlete.

LONG-LIVED PERFORMANCE

Durable, solid frame built to perform for the long run and the most intense use.

SIMPLE SOPHISTICATION

Premium finish, clean lines and open design make sure the look stands the test of time.



DPL0802 SMITH MACHINE

Dimensions (LxWxH) 148 x 213 x 231 cm Weight 188 kg Start Weight 16 kg Max. Lift Load Capacity 272 kg Angle of Glide Path 11 degrees

Frame colour options



Gloss Metallic Silver

Upholstery colour options



All Spice

Grey

Discovery[™] Plate Loaded









Dimensions (LxWxH) 244 x 145 x 145 cm Weight 270 kg Start Weight 62 kg Max. Lift Load Capacity 490 kg



DPL0616 CALF RAISE

Dimensions (LxWxH)

150 x 76 x 102 cm Weight 75 kg Start Weight 11 kg Max. Lift Load Capacity 204 kg

DPL0603 HACK SQUAT

Dimensions (LxWxH) 208 x 162 x 148 cm Weight 220 kg Start Weight 40 kg Max. Lift Load Capacity 327 kg







Dimensions (LxWxH) 135 x 97 x 122 cm **Weight** 117 kg **Start Weight** 5.4 kg

Max. Lift Load Capacity 102 kg



DPL0521 SEATED DIP

Dimensions (LxWxH)

183 x 104 x 94 cm Weight 130 kg Start Weight 3.6 kg Max. Lift Load Capacity 163 kg

DPL0624 SQUAT MACHINE

Dimensions (LxWxH) 231 x 170 x 155 cm Weight 226 kg Start Weight 18 kg Max. Lift Load Capacity 245 kg

Discovery[™] Plate Loaded



DPL0541 INCLINE PRESS

Dimensions (LxWxH) 110 x 198 x 179 cm Weight 157 kg Start Weight 5.5 kg Max. Lift Load Capacity 204 kg



DPL0550 SHOULDER PRESS

Dimensions (LxWxH)

145 x 155 x 157 cm Weight 141 kg Start Weight 4.5 kg Max. Lift Load Capacity 163 kg

DPL0540 CHEST PRESS

Dimensions (LxWxH) 110 x 170 x 176 cm Weight 160 kg Start Weight 5.5 kg Max. Lift Load Capacity 204 kg





DPL0305 PULLDOWN

Dimensions (LxWxH)

168 x 130 x 194 cm Weight 148 kg Start Weight 2.5 kg Max. Lift Load Capacity 204 kg

DPL0309 SEATED ROW

Dimensions (LxWxH) 148 x 127 x 124 cm Weight 154 kg Start Weight 4.5 kg Max. Lift Load Capacity 204 kg



DPL0311 INCLINE LEVER ROW

Dimensions (LxWxH)

190.5 x 99 x 121 cm Weight 87 kg Start Weight 18 kg Max. Lift Load Capacity 127 kg

STRENGTH

Discovery[™] Benches & Racks

The perfect tools for seasoned lifters and those new to strength training

BUILT FOR THE MASSES TO ADD MASS

Approachable and easy for first-timers, but adaptive for the seasoned athlete.

LONG-LIVED PERFORMANCE

Intelligent design and optimised durability, so you can make your strength purchase with confidence.

CONVENIENT STORAGE

Thoughtful and functional built-in storage puts accessories within reach.







DBR0610 POWER RACK

Dimensions (LxWxH) 211 x 160 x 250 cm Weight 278 kg Weight Storage Horns 10 Max. Lift Load Capacity 363 kg Max. Storage Weight 817 kg

Frame colour options

Black Pearl







DBR0611 HALF RACK

Dimensions (LxWxH) 180 x 155 x 250 cm Weight 205 kg Weight Storage Horns 10 Max. Lift Load Capacity 272 kg Max. Storage Weight 817 kg

Upholstery colour options

Black



OPTIONAL HALF RACK & POWER RACK ACCESSORIES

- Band Peg Kit (pair)
- Combo Rack Connector Kit
- Side by Side Connector Kit
- Reverse Bar Catches
- Torso Trainer
- Dip Station (Power Rack only)
- Olympic Lifting Platforms and inserts (9.4 cm thick, approximately 244 cm W x 183 cm D, excluding inserts).
 A custom logo option is available at an additional cost

Discovery[™] Benches & Racks



DBR0608 OLYMPIC SQUAT RACK

Dimensions (LxWxH) 171 x 163 x 189 cm Weight 124 kg Weight Storage Horns 8 Max. Lift Load Capacity 273 kg Max. Storage Weight 798 kg



DBR0408 OLYMPIC FLAT BENCH

Dimensions (LxWxH) 183 x 165 x 130 cm Weight 85 kg Weight Storage Horns 8 Max. Lift Load Capacity 227 kg Max. Storage Weight 798 kg



DBR0410 OLYMPIC INCLINE BENCH

Dimensions (LxWxH) 201 x 165 x 140 cm Weight 100 kg Weight Storage Horns 8 Max. Lift Load Capacity 227 kg Max. Storage Weight 798 kg

DISCOVERYTM BENCHES & RACKS





OLYMPIC DECLINE BENCH

Dimensions (LxWxH) 211 x 165 x 130 cm Weight 98 kg Weight Storage Horns 8 Max. Lift Load Capacity 227 kg Max. Storage Weight 798 kg

DBR0411

DBR0119 MULTI-ADJUSTABLE BENCH

Dimensions (LxWxH) 140 x 75 x 46 cm Weight 48 kg Max. Lift Load Capacity 182 kg



DBR0101 FLAT BENCH

Dimensions (LxWxH) 132 x 76 x 38 cm Weight 29 kg Max. Lift Load Capacity 182 kg

Discovery[™] Benches & Racks







Dimensions (LxWxH) 125 x 76 x 84 cm Weight 37 kg Max. Lift Load Capacity 182 kg DBR0113 ADJUSTABLE DECLINE BENCH

Dimensions (LxWxH) 147 x 76 x 112 cm Weight 57 kg Max. Lift Load Capacity 182 kg



DBR0202 PREACHER CURL BENCH

Dimensions (LxWxH)

107 x 94 x 91 cm Weight 58 kg Max. Lift Load Capacity 182 kg



DBR0312 BACK EXTENSION

Dimensions (LxWxH) 135 x 102 x 76 cm Weight 64 kg Max. Lift Load Capacity 45.4 kg



DBR0702 VERTICAL KNEE-UP

Dimensions (LxWxH) 69 x 109 x 168 cm Weight 91 kg Max. Lift Load Capacity 45.4 kg



DBR0808 BARBELL RACK

Dimensions (LxWxH) 104 x 86 x 150 cm Weight 83 kg Max. Storage Weight 363 kg

Discovery[™] Benches & Racks



DBR0818 HANDLE RACK

Dimensions (LxWxH) 94 x 66 x 107 cm Weight 58 kg Max. Storage Weight 227 kg



DBR0817 WEIGHT PLATE TREE

Dimensions (LxWxH) 65 x 75 x 119 cm Weight 35 kg Weight Storage Horns 6 Max. Storage Weight 454 kg



DBR0813 BEAUTY BELL RACK

Dimensions (LxWxH) 130 x 77 x 104 cm Weight 93 kg Max. Storage Weight 181.5 kg

DISCOVERYTM BENCHES & RACKS



DBR0814 3 TIER, 10 PAIR DUMBBELL RACK

Dimensions (LxWxH) 130 x 77 x 104 cm Weight 97 kg Max. Storage Weight 227 kg



DBR0812 2 TIER, 10 PAIR DUMBBELL RACK

Dimensions (LxWxH) 221 x 71 x 81 cm Weight 94 kg Max. Storage Weight 726 kg



DBR0815 3 TIER, 15 PAIR DUMBBELL RACK

Dimensions (LxWxH) 221 x 77 x 107 cm

Weight 136 kg Max. Storage Weight 544 kg

STRENGTH

Vitality[™] Benches & Racks

Offers great exercise variety for smaller spaces

MAKE A STRONG FIRST IMPRESSION

High-quality materials and construction deliver a premium appearance for years to come.


MEETS THE PREMIUM STANDARD

Tested and warranted to the same standards as our premium strength lines.

DESIGNED TO COMPLEMENT

Mixes and matches with FTS Glide, Resolute Strength and Discovery Series.





VITALITY[™] BENCHES & RACKS







Dimensions (LxWxH) 122 x 76 x 99 cm Weight 65 kg Max. Storage Weight 249 kg

VBR6805

3 TIER, 15 PAIR FLAT DUMBBELL RACK

Dimensions (LxWxH) 203 x 76 x 99 cm

Weight 96 kg Max. Storage Weight 544 kg

VBR6117 FLAT INCLINE DECLINE BENCH

Dimensions (LxWxH) 137 x 76 x 46 cm Weight 37 kg Max. Lift Load Capacity 91 kg

Frame colour options

Upholstery colour options





Vitality[™] Benches & Racks







VBR6809 VERTICAL 8 PAIR DUMBBELL RACK

Dimensions (LxWxH) 64 x 79 x 141 cm Weight 40 kg Max. Storage Weight 163 kg

VBR6814 3 TIER, 10 PAIR SADDLE DUMBBELL RACK

Dimensions (LxWxH) 142 x 76 x 102 cm Weight 63 kg Max. Storage Weight 249 kg

VBR6815 3 TIER, 15 PAIR SADDLE DUMBBELL RACK

Dimensions (LxWxH)

208 x 76 x 102 cm Weight 81 kg Max. Storage Weight 544 kg





VBR6820B 2 TIER, HORIZONTAL KETTLEBELL SHELF

Dimensions (LxWxH) 122 x 76 x 58 cm Weight 43 kg Max. Storage Weight 255 kg

VBR6820 UTILITY AND ACCESSORY STORAGE*

Dimensions (LxWxH) 165 x 76 x 234 cm Weight 82 kg Max. Storage Weight 322 kg

*Unit includes kettlebell shelves



STRENGTH

FTS Glide

Compact functional training system that delivers near-endless possibilities

• SMALL PACKAGE. BIG PUNCH.

A serious full-body workout in the compact footprint of a single machine.

ONE MACHINE. LIMITLESS POTENTIAL.

Push, pull, press, curl and extend for dozens of workouts for every muscle.

RELIABLY DURABLE

Equipment that stands the test of time, backed by industry-best service.

EASY TO USE

Illustrated instructions teach and inspire multiple workouts.

CONVENIENT STORAGE

Thoughtful and functional built-in storage puts accessories within reach.

WATCH THE VIDEO »

DOWNLOAD PRODUCT SPECS »



FTS GLIDE FUNCTIONAL TRAINING SYSTEM

Dimensions (LxWxH) 135 x 122 x 216 cm **Weight** 305 kg **Weight Stack** 2 x 91 kg

Frame colour options



Glo

STRENGTH

Functional Pin Selected

A tried and true must-have for your functional strength area

TRAIN FOR DAY-TO-DAY DEMANDS

Pushing-pulling-twisting-lifting movements prepare exercisers for life.


ADD TRAINING VARIETY

Choose from an assortment of optional handles, grips and bars.

PROVEN RECORD

With decades of real world use, you can count on our Multi-Stations for the long haul.







302 LONGPULL

Dimensions (LxWxH) 282 x 110 x 236 cm Weight 268 kg Weight Stack 114 or 136 kg

Frame colour options

Black Pearl

Gloss Metallic Silver



304 PULLDOWN

Dimensions (LxWxH) 185 x 110 x 234 cm Weight 248 kg Weight Stack 114 or 136 kg

Upholstery colour options

Black



320 DIP-CHIN ASSIST Dimensions (LxWxH) 155 x 137 x 236 cm Weight 289 kg Weight Stack 91 kg

Functional Pin Selected



FTS FUNCTIONAL TRAINING SYSTEM

Dimensions (LxWxH) 249 x 148 x 231 cm Weight 382 kg Weight Stack 86 kg



407B ADJUSTABLE CABLE CROSSOVER

Dimensions (LxWxH) 447 x 110 x 231 cm Weight 396 kg Weight Stack 68 kg



<mark>820</mark> MULTI-GYM

Dimensions (LxWxH) 465 x 401 x 234 cm Weight 1475 kg Optional add-on weights



CW2205 5-STACK

Cable Crossover, Pulldown, Longpull, Adjustable Hi-Lo Pulley Other Configurations

CW2190 4-Stack Cable Crossover, Pulldown, Longpull

CW2200 5-Stack Cable Crossover, Pulldown, Longpull, Adjustable Hi/Lo Pulley



CORE AND STRETCHING

Strengthen and stretch off the floor

AB-X

The unique "floating pivot point" design of the Ab-X creates the ideal "crunch" movement while the contoured pads reduce stress to neck and shoulders.

STRETCHTRAINER[™] 2401

The StretchTrainer 240i enables exercisers to prepare their bodies for a stronger and more satisfying workout.





Dimensions (LxWxH) 173 x 91 x 97 cm Weight 68 kg

STRETCHTRAINER 240I

Dimensions (LxWxH) 132 x 71 x 91 cm Weight 25 kg

WATCH THE VIDEO »

DOWNLOAD PRODUCT SPECS »

Frame colour options



Gloss Metallic Silver



Black

Upholstery colour options

Full-service offerings, tailored to help your brand or community grow

66

"Club image is very important to us, so we need our equipment working faultlessly at all times. We've always received attentive and professional service from Precor, and the package has more than paid for itself."

Adria Santamaria, Club Manager Anytime Fitness Spain



TTT'

0

0

IIIPRECO

Planning & Design	72
Financing & Leasing	72
Delivery & Installation	73
Service & Support	73
Movement Library	74





Planning & Design

Our complete, customised approach to design enables you to create a totally unique fitness environment that reflects your membership profile and represents the aspirations of your business.

- Complete design and project management
- Visualisation using 2D and 3D graphics
- Inspirational use of space and natural light
- Custom design tailored to individual requirements
- Access and accessibility as defined by the Americans with Disabilities Act (ADA)
- Audio/visual planning

Financing & Leasing

We realise that every business is unique, which is why we have dedicated, experienced professionals work with you. In strategic partnership with many financial institutions, they'll help assemble financing and leasing packages that meet the needs of your business.

- We have highly knowledgeable and experienced staff to help you make the right decisions for your business
- We can offer a variety of financing solutions
- We are committed to providing you with a fast, efficient and enjoyable financing experience

GO TO SPACE PLANNER »

CONTACT SALES »





Delivery & Installation

The moment you place your order, we begin the process of making sure you're completely satisfied. From pre-installation site surveys to equipment training and documentation at installation, our team provides first-class communication and attention to detail.

Our extensive network of equipment and AV installers spans the world. We provide them with ongoing service and technical training, so you can be assured of our high standards for quality installation.

Service & Support

Our warranties and extended warranties provide comprehensive coverage from the start. Adding preventative maintenance keeps your equipment running in top shape and when your warranty expires, we offer service agreement options that keep your equipment going. Our payment programmes take the surprises and guesswork out of your equipment maintenance and repair.



Movement Library

Quickly access more than a thousand movements and tutorials for Precor cardio, strength, Queenax[®], and other functional training equipment to support your training and business.

- English-only video and written materials for the time-sensitive fitness educator
- Includes guidelines for safe set up of equipment
 and movements
- Content is driven by industry trends and fundamental exercise principles
- Free of charge, 24/7 open-access

GO TO MOVEMENT LIBRARY »

Trademark Notice

AutoStop, Discovery, Dynamic Step Control, Experience, Integrated Footplant Technology, IFT, Open Stride, Queenax, Resolute, StretchTrainer and Vitality are trademarks of Precor Incorporated Adaptive Motion Trainer, AMT, CrossRamp, EFX, Ground Effects, Icarian and Preva are registered trademarks of Precor Incorporated ClubCom is a registered trademark of ClubCom, LLC EGYM is a registered trademark of eGym GmbH elan is a registered trademark of Hedgehog Concept Limited Vitale is a registered trademark of Intelligent System Vitale, S.L. Gantner is a registered trademark of Gantner Electronic GMBH The Bluetooth® word mark and logos are registered trademarks owned by the Bluetooth SIG, Inc. and any use of such marks by Precor is under license. Other names in this document and all documents included in this catalogue may be the trademarks or registered trademarks of their respective owners.

Intellectual Property Notice

Precor is widely recognised for its innovative, award-winning designs of exercise equipment. Precor aggressively seeks U.S. and foreign patents for both the mechanical construction and the visual aspects of its product design. Any party contemplating the use of Precor product designs is hereby forewarned that Precor considers the unauthorised appropriation of its proprietary rights to be a very serious matter. Precor will aggressively pursue all unauthorised appropriation of its proprietary rights.

66

"As the UAE's flagship fitness hub, and the region's largest facility, we needed world-class equipment and technology to cement our position. We have an extraordinary exercise space and Precor offered the latest in high-quality equipment to complete the experience."

Nikesh Naik, General Manager Wellfit Dubai, UAE

IIIPRECOR[®]

PRECOR FITNESS LTD

Quatro House, Lyon Way, Frimley, Camberley GU16 7ER T: +44 (0) 1276 548528 E: info@precor.com www.precor.international



© Precor Incorporated 2022. The information contained within this catalogue is correct at the time of printing. Precor reserves the right to make any changes without prior notice. November 2022.